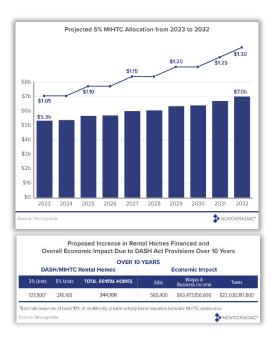
Decent Affordable and Safe Housing for All (DASH) Act



DASH Act: **S.** 680



Neighborhood Homes Investment Act



Middle-Income Housing Tax Credit

AHCIA main proposals


- Lowers the 50% test to 25%
- Increases 9% allocations
- Additional basis boosts

Other LIHTC proposals

- ROFR
- **Qualified Contract**

LIHTC Proposals

117th Congress



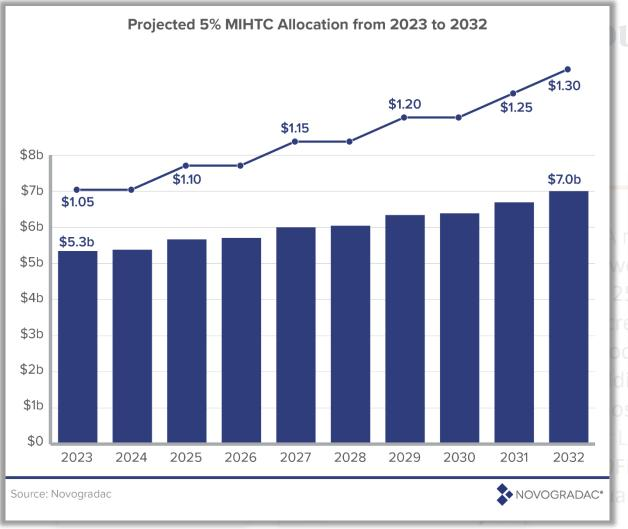
Renter Tax Credit



Spending Proposals











Proposed Increase in Rental Homes Financed and Overall Economic Impact Due to DASH Act Provisions Over 10 Years

OVER 10 YEARS

| J | DASH/MIHTC Rental Homes | | | Economic Impact | | |
|---|-------------------------|----------|--------------------|-----------------|----------------------------|------------------|
|] | 2% Units | 5% Units | TOTAL RENTAL HOMES | Jobs | Wages & Business Income | Taxes |
| | 127,900* | 216,100 | 344,100 | 560,400 | \$63,473,156,600 | \$22,030,191,800 |

*Estimate assumes at least 15% of multifamily private activity bond issuance includes MIHTC assistance.

Source: Novogradac



alified Contract

Middle-Income Housing Tax Credit



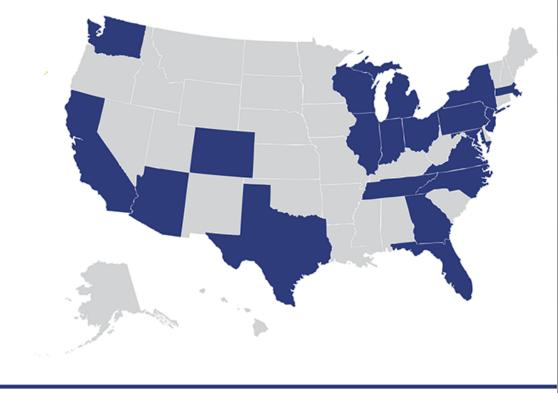


Decent Affor All (D

States Seeing the Largest Increase in Affordable Rental Homes Due to DASH Act MIHTC Provisions

Additional Homes Over 10 Years

| | | 0.00.00 |
|----|----------------|---------|
| 1 | California | 46,800 |
| 2 | Texas | 26,800 |
| 3 | Florida | 23,700 |
| 4 | New York State | 19,600 |
| 5 | Georgia | 16,900 |
| 6 | Illinois | 13,200 |
| 7 | Pennsylvania | 11,400 |
| 8 | Virginia | 10,200 |
| 9 | Michigan | 10,100 |
| 10 | Ohio | 9,800 |
| 11 | Washington | 9,200 |
| 12 | Tennessee | 9,100 |
| 13 | Maryland | 8,700 |
| 14 | North Carolina | 8,700 |
| 15 | Massachusetts | 7,800 |
| 16 | New Jersey | 7,400 |
| 17 | Indiana | 6,800 |
| 18 | Arizona | 6,600 |
| 19 | Colorado | 6,300 |
| 20 | Wisconsin | 6,000 |
| | | |



Source: Novogradac



Neighborhood Homes

Middle-Income Housing
Tax Credit

LIHTC Proposals Renter Fax Credit Spending Proposals



